UTAH'S CPC PROGRAM EVALUATION INTERACTIVE WEBBASED TOOL

Utah Administrative Office of the Courts

Utah Criminal Justice Center at the University of Utah

Overview of Program Assessment Tool

- Interactive website accessible to the program, probation managers, and court administrators
- Presents comparison of Correctional Program
 Checklist (CPC) scores and recidivism rates across
 programs
- Provides overview of program participants' demographics, risk levels, risk area targets, recidivism during and after the program
- Outlines strengths and areas of needed improvement identified by the CPC



State Supervision Administrator View

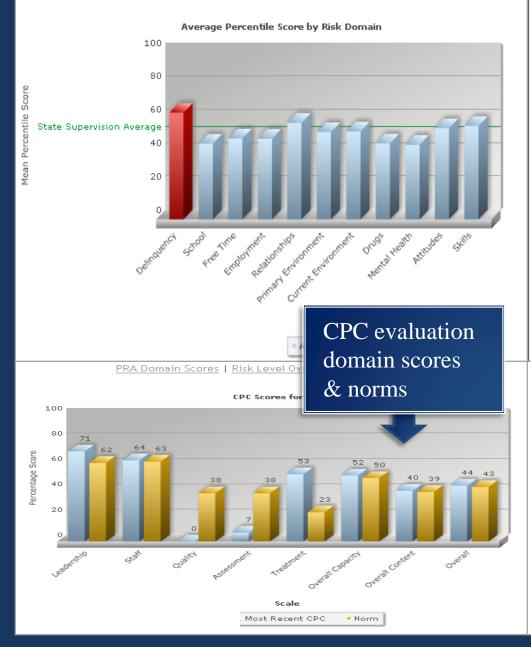
All Districts



[Program Name]

High Risk

PRA Domain Scores | Risk Level Over Time | CPC Program Evaluation



State Supervision Tool Data

Definitions and data parameters

PSRA Risk Level and PRA Doma

The PRA domain scores are calculated as percentile scores. The bars represent the average PRA score in a particular domain for the youth entering the program. The State Supervision Mean score represents the average score on that domain for all youth on State Supervision.

Number of Offenses (Prior and During Program)

Offenses are identified by incident date (indicated by State of Utah court records). To mitigate the effects of 'charge piling', that is adding as many charges as possible in a single incident, the following procedure is used:

. Within a category each incident can only be counted once.

PRA Domain Scores | Risk

Entries: PSRA Percen

• An incident is one or more offenses that take place during a single calendar day.

Prior offenses were calculated for all individuals that had a State Supervision program start date. Offenses during program were calculated for all individuals who had both a start and end date for a State Supervision program.

The comparison group for each category is an average of all State Supervision youth weighted for high, medium and low PSRA risk scores. This is a very rough approximation of what one might expect a similar group of youth to look like based on categorical PSRA risk score. It does not take into account other factors that may influence offense rate.

Offense data is update in June and December of

Change in risk level over time

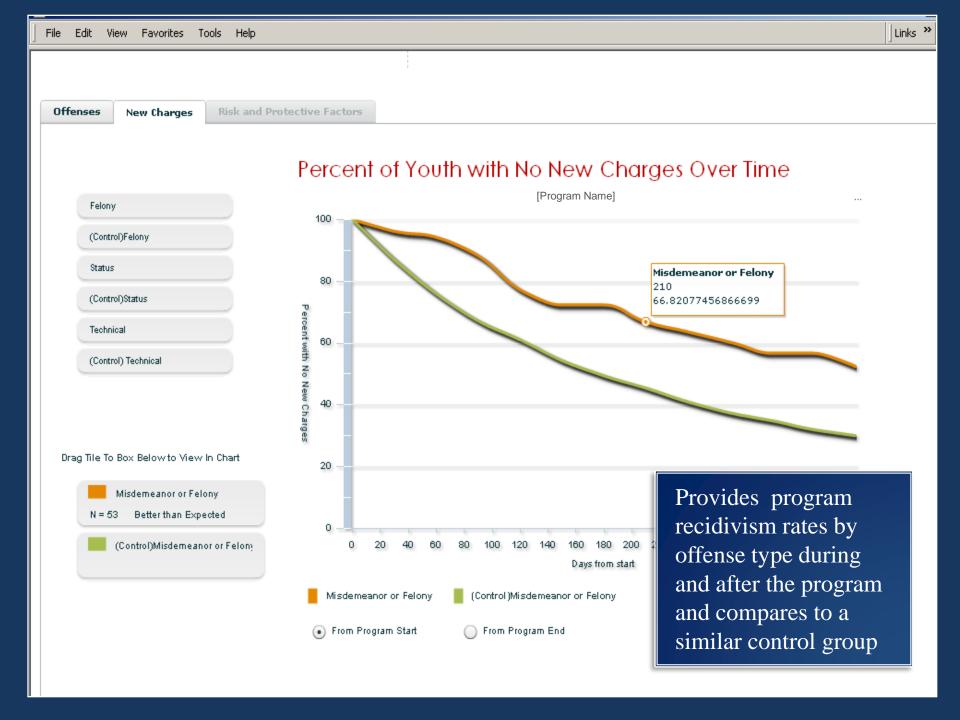
Unknown Risk

Show By Number

- Moderate Risk

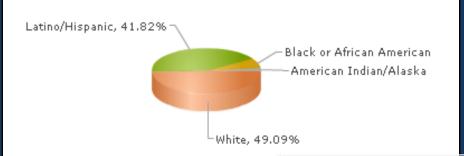
■ Low Risk

High Risk



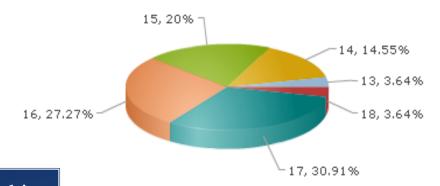
Age | Race/Ethnicity | Gender | Risk Level

[Program Name]



Age | Race/Ethnicity | Gender | Risk Level

[Program Name]



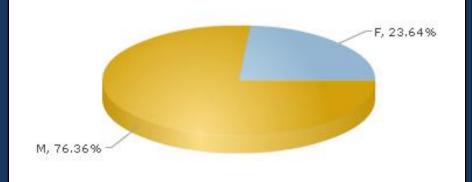
Age | Race/Ethnicity | Ger

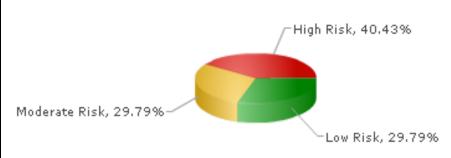
[Program Name]

Provides demographic and risk information on program participants for each program

Age | Race/Ethnicity | Gender | Risk Level

[Program Name]







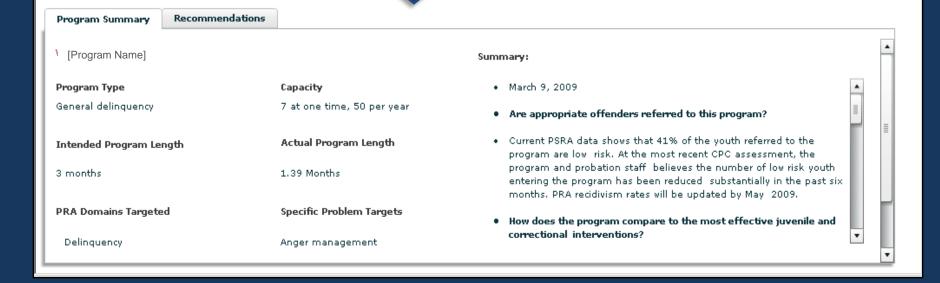
State Supervision Administrator View

All Districts

See Detailed View

Status: Logged In

ontracted SS Programs	logout	Chart				
Program Name	District	Number of Youth	CPC Score 1	CPC Score 2	Six Month Charge	One Year Conviction
[Program Name] [Program Name] [Program Name]	Third District	87	47.37		38.81	51.81%
	Third District	42	48.05		31.72	54.84%
	First District	74	43		42.81	57.83%
	Second District	47	20.51		31.85	53.66%
[Program Name]	Se		27.61	60.0%		
[Program Name]	The Presents	Presents overview of each				25.0%
[Program Name]	nrogram	i's length, risk f				
	targeted of CPC					



File Edit View Favorites Tools Help Links **

State Supervision Administrator View

All Districts

See Detailed View Status: Logged In

ontracted SS Programs Other SS Programs Help						Chart
Program Name	District	Number of Youth	CPC Score 1	CPC Score 2	Six Month Charge	One Year Convictions
[Program Name] [Program Name] [Program Name]	Third District	87	47.37		38.81	51.81%
	Third District	42	48.05		31.72	54.84%
	First District	74	43		42.81	57.83%
[Program Name]	Second District	47	20.51		31.85	53.66%
[Program Name]	Second District	40	44		27.61	60.0%
[Program Name] [Program Name]	Third District	30	57		14.18	25.0%
	Fourth Dist					

Provides summary of CPC recommendations for areas of needed improvement and links to research article summaries that provide details on how these changes can be made

Program Summary

Recommendations

Recommendations

[Program Name]

- The relationship between case management and clinical services should be clarified so that program philosophy, training, and day-to-day management are unified.
- All staff should review current literature on offender treatment programs, with a focus on how all program components fit within the risk, needs, and responsivity model. Click here, here, here, and here for more information.
- . Because every staff member does not have at least two years of experience, it is highly recommended that program retain the current staff.
- · Formal exclusionary criteria should be developed and shared with the probation department.
- The program should work with the probation department to share the case planning and PRA assessments so the program has a better knowledge of each offender's risk and needs. All program staff should also receive training with these tools so they understand how to use this information.